

- Enhancing Garage Security with Modern Door Features
 Enhancing Garage Security with Modern Door Features The Importance of Safety Sensors on Garage Doors Protecting Your Home with Advanced
 Garage Door Locks How Auto-Reverse Mechanisms Prevent Accidents
 Securing Your Garage Door Against Break-Ins Safety Tips for Families Using
 Automatic Garage Doors Upgrading Security Features on Existing Garage
 Doors Understanding Rolling Code Technology in Garage Doors Regular
 Safety Checks to Keep Your Garage Door Secure Innovations in Garage Door
- Exploring Unique Designs for Custom Garage Doors
 Exploring Unique Designs for Custom Garage Doors Selecting Materials for a Custom Garage Door Incorporating Glass and Windows into Garage Door Designs How Custom Garage Doors Enhance Curb Appeal Balancing Aesthetics and Functionality in Garage Door Design Wood vs. Metal: Choosing the Right Material Personalizing Your Garage Door with Decorative Hardware Trends in Custom Garage Door Styles Benefits of Investing in a Custom Garage Door Working with Designers on a Custom Garage Door Project
 - About Us



The garage door is often an overlooked element of home security, yet it plays a crucial role in protecting one of our most valuable investments-our homes. While many homeowners invest time and money in securing their front doors and windows, they frequently underestimate the importance of maintaining garage door security. This oversight can lead to vulnerabilities that intruders might exploit. At the same time, personalizing your garage door with decorative hardware not only enhances its aesthetic appeal but also serves as a subtle deterrent to potential break-ins.

If youre building a new home, we offer garage door installation for new construction **garage door maintenance** customer service.

Maintaining the security of your garage door begins with understanding its significance as a primary entry point into your home. In many houses, the garage is connected directly to the main living area, making it a potential target for burglars looking for an easy way inside. A sturdy and secure garage door acts as a formidable barrier against unauthorized access. Regular maintenance checks ensure that all components, such as springs, locks, and remote systems, are functioning correctly. This vigilance prevents mechanical failures that could compromise security.

Equally important is the integration of modern technology into your garage door system. Installing features like rolling code technology on remote controls or smart garage door openers can significantly enhance security by preventing code-grabbing attempts by techsavvy intruders. Such advancements make it much harder for unauthorized individuals to gain access without proper authentication.

While focusing on security measures is essential, personalizing your garage door with decorative hardware adds another layer of protection through psychological means. A well-maintained and stylishly adorned garage door suggests that homeowners are attentive and vigilant about their property's upkeep. Decorative hardware such as handles, hinges, and faux windows can give even the simplest doors an elegant appearance while signaling to would-be intruders that this household prioritizes both style and security.

Moreover, personalized touches provide an opportunity to express individual taste and complement the overall architectural style of your home. Whether you prefer a rustic look with wrought-iron accents or a sleek modern design with stainless steel fixtures, incorporating decorative hardware allows you to customize your space uniquely while enhancing curb appeal. In conclusion, maintaining garage door security should be at the forefront of any homeowner's mind when considering overall home safety strategies. By combining robust security measures with tasteful personalization using decorative hardware, you create not just a barrier against intrusion but also an inviting facade that reflects personal style and attention to detail. Remembering these dual aspects ensures that your garage remains both secure and aesthetically pleasing-a true testament to thoughtful home management.

When it comes to personalizing your home, the garage door is often an overlooked opportunity. However, with the right decorative hardware options, you can transform a plain garage door into a stunning architectural feature that enhances the overall aesthetic of your property. Decorative hardware not only adds character and charm but also reflects your personal style.

The first step in personalizing your garage door with decorative hardware is understanding the variety of options available. One popular choice is handles and pulls, which come in an array of designs ranging from sleek and modern to rustic and traditional. These elements serve as functional accents that make opening and closing the garage door more convenient, while also providing a visual focal point.

Hinges are another essential component when considering decorative hardware for garage doors. Traditionally functional, they can also be highly ornamental. Opt for large strap hinges if you're aiming for a carriage house look or choose subtle European-style hinges for a more contemporary appeal. Either way, hinges add depth and dimension to what might otherwise be a flat surface.

Another option to consider is clavos-decorative nails that bring an artisanal touch to your garage door. Often used in conjunction with handles and hinges, clavos can create intricate patterns or simple embellishments that enhance the overall design without overwhelming it.

For those looking to make a bold statement, decorative window inserts can greatly elevate the appearance of your garage door. Whether you prefer arched windows with wrought iron detailing or clean-lined geometric shapes, these inserts allow natural light into your space while contributing to curb appeal.

In addition to traditional materials like wrought iron or steel, many manufacturers offer hardware in lightweight composites or aluminum finishes designed to mimic high-end

materials without adding unnecessary weight to the door itself. This means homeowners have even more flexibility when choosing pieces that best fit their style preferences and budget constraints.

Finally, color coordination plays a crucial role in pulling together all elements of decorative hardware on your garage door. Choosing finishes that complement other exterior features such as lighting fixtures or front entry doors ensures cohesion across all aspects of your home's exterior design.

In conclusion, personalizing your garage door doesn't require extensive renovations; sometimes small details like decorative hardware make all the difference. By selecting elements such as handles, hinges, clavos, window inserts-and coordinating them through material choices and color-you can effortlessly elevate both form and function while expressing individuality through one of the largest surfaces on your home's facade: its garage door.

Posted by on

Posted by on

Posted by on

Posted by on

Benefits of Smart Technology Integration in Garage Safety

When it comes to personalizing your garage door, the right decorative hardware can make all the difference. However, striking a balance between aesthetics and safety is paramount. As much as we desire our homes to exude charm and individuality, we must not compromise on security-especially when it concerns one of the largest entry points to our homes.

Decorative hardware can transform an ordinary garage door into a statement piece that enhances your home's curb appeal. From elegant handles to ornate hinges and eye-catching clavos, these embellishments offer endless possibilities for customization. The key is to choose pieces that complement your home's architectural style while reflecting your personal taste. Whether you lean towards a rustic farmhouse look with wrought iron accents or a sleek modern design with polished chrome touches, the options are vast and varied.

However, in our pursuit of beauty, it's crucial not to overlook functionality. Garage doors serve as a primary barrier against intrusions and play a significant role in insulating your home. Therefore, any added hardware should not interfere with the door's operation or its ability to securely close. Opt for high-quality materials that withstand weather conditions and resist tampering. Stainless steel or powder-coated finishes are excellent choices as they offer durability without sacrificing aesthetic appeal.

Moreover, consider the installation process carefully. Decorative hardware should enhance rather than obstruct the mechanics of the door. It's wise to consult with professionals who can

ensure that all additions are securely fastened without compromising safety protocols. Pay attention to guidelines regarding weight distribution; excessive or unevenly placed embellishments could affect how smoothly your garage door opens and closes.

Balancing aesthetics with safety also involves considering how visible changes might impact overall security. While distinctive designs showcase elegance, they should not inadvertently signal vulnerabilities to potential intruders. Choose designs that integrate seamlessly into the structure of your door instead of ones that stand out conspicuously but provide easy leverage points.

Finally, remember that true personalization goes beyond mere appearance; it reflects thoughtful integration of style and substance. Your choice of decorative hardware should resonate with both visual harmony and practical assurance-a testament to refined taste paired with prudent foresight.

In conclusion, personalizing your garage door with decorative hardware offers an exciting opportunity for creative expression while enhancing exterior allure-but only if approached thoughtfully by balancing aesthetic desires against essential safety needs effectively ensuring both beauty and protection coalesce harmoniously at this pivotal threshold within our homes' façades!



Role of High-Quality Materials and Construction in Enhancing Security

Personalizing your garage door with decorative hardware is an excellent way to enhance the curb appeal of your home. It is a relatively simple and cost-effective project that can transform the appearance of your garage door, giving it a more customized and stylish look. However, installing decorative hardware requires careful attention to detail to ensure that it is done safely and securely. Here are some tips to guide you through the process.

Firstly, planning is crucial. Before purchasing any decorative hardware, measure your garage door carefully. This helps in selecting pieces that are proportionate and suitable for your specific door type. Consider the style of your home as well; whether it's modern, traditional, or rustic, choose hardware that complements its overall aesthetic.

Once you have selected your hardware, gather all necessary tools such as a measuring tape, drill, screwdriver, pencil for marking spots, and safety equipment like gloves and safety glasses. Wearing protective gear is essential when handling tools to avoid injuries.

Begin by marking where each piece of hardware will be placed on the garage door. Use a pencil to lightly mark these spots after measuring them accurately from different points on the door to ensure symmetry and balance. This step prevents misalignment which can detract from the overall look.

Next, pre-drill holes where you have marked for installation. Using a drill bit slightly smaller than the screws provided with your hardware will make this task easier and help prevent cracking or splitting in wooden doors or damaging metal ones.

When attaching handles or hinges, ensure they sit flush against the surface rather than protruding awkwardly. Tighten screws adequately but be cautious not to over-tighten them as this can strip threads or damage materials.

For those who have automatic garage doors, remember that adding extra weight with heavy decorative pieces could affect their operation. In such cases, opt for lightweight options or consult with a professional if unsure about compatibility.

Finally, conduct a thorough inspection after installation. Test any moving parts like handles or faux hinges to confirm they are secure and functioning correctly without obstructing the movement of the garage door.

In conclusion, installing decorative hardware on your garage door can significantly boost its visual appeal while adding personal flair to your home's exterior design. By following these tips-planning carefully, using correct tools safely, ensuring proper alignment and secure attachment-you'll achieve a beautiful result that enhances both functionally and aesthetically without compromising on safety or integrity of your garage system.

The Impact of Regular Maintenance on Garage Door Safety

When it comes to personalizing your garage door with decorative hardware, the aesthetic appeal is just as important as maintaining its functionality and safety. The charm of a beautifully adorned garage door can transform the appearance of your home, adding both value and curb appeal. However, these enhancements should not come at the cost of neglecting regular maintenance checks that ensure functional safety.

Decorative hardware such as handles, hinges, and studs can imbue your garage door with character and style. They allow homeowners to express their tastes and complement the architectural design of their homes. Whether opting for a rustic look with wrought iron accents or a more modern approach with sleek stainless steel elements, these additions can make a significant visual impact.

Despite their ornamental purpose, it's essential to remember that garage doors are mechanical systems that require regular upkeep to operate safely and efficiently. Integrating regular maintenance checks into your routine ensures that while your garage door stands out aesthetically, it remains reliable in function.

Regular maintenance begins with a thorough inspection of all moving parts. This includes checking the springs, cables, rollers, and tracks for any signs of wear or damage. These


components play crucial roles in the operation of your garage door; if one fails due to lack of maintenance, it could lead to malfunction or even pose safety risks.

Lubrication is another critical aspect of maintenance that shouldn't be overlooked. Keeping all moving parts well-lubricated reduces friction and prevents premature wear and tear. This simple step can significantly extend the life span of your garage door's mechanisms.

Equally important is testing the balance of your garage door regularly. An unbalanced door places undue stress on its opener and other components, potentially leading to costly repairs down the line. Testing the automatic reverse feature is also vital; this safety mechanism prevents injury by stopping and reversing if an object obstructs its path.

Additionally, decorative hardware itself should be checked periodically to ensure it's securely fastened. Loose or improperly installed hardware can interfere with the door's operation or become hazardous if it detaches unexpectedly.

Ultimately, personalizing your garage door with decorative hardware offers an opportunity to enhance both form and function-but only when paired with diligent attention to maintenance tasks that uphold its operational integrity. By balancing aesthetics with routine checks for functional safety, homeowners can enjoy both beauty and peace of mind knowing their personalized garage doors are running smoothly and safely year-round.



Cost-Effective Solutions for Upgrading Existing Garage Doors

In the quest for a secure and aesthetically pleasing home environment, homeowners often overlook one crucial element: the garage door. While it's primarily seen as a functional component of any house, serving as an entryway for vehicles and storage space, the garage door is increasingly gaining attention for its potential to enhance overall home security while also offering opportunities for personalization. The integration of decorative hardware into garage doors not only elevates their visual appeal but also contributes to a robust security framework.

Personalizing your garage door with decorative hardware can transform it from a mere utility feature into an integral part of your home's aesthetic and security narrative. These enhancements might include handles, clavos (decorative nails), hinges, and knockers that can be tailored to match the architectural style of the home. Whether you prefer a rustic charm reminiscent of barn doors or a sleek modern look that complements contemporary designs, there's an array of options available to suit every taste.

The aesthetic benefits are immediately noticeable. A personalized garage door increases curb appeal, adding character and sophistication to what might otherwise be an overlooked aspect of your property's façade. Decorative hardware acts much like jewelry on clothing; it highlights features and adds depth without overwhelming the existing design. Homeowners who invest in these customizations often find their homes stand out in the neighborhood, potentially increasing property value as well.

However, beyond aesthetics lies another critical advantage: enhanced security. A wellpersonalized garage door does more than just look good; it acts as a deterrent against potential intruders. Enhanced locks and sturdy handles that accompany many decorative hardware installations are engineered not only for style but also for strength and durability. Potential burglars may think twice when faced with robustly fortified entry points that suggest vigilance on the part of homeowners.

Moreover, when homeowners take pride in personalizing their properties down to such specific details as garage doors, it signals attentiveness that extends throughout the entire home security system-an impression that's not lost on those with ill intentions. Therefore, investing in high-quality decorative hardware is indirectly investing in peace of mind.

In conclusion, personalizing your garage door with decorative hardware offers dual benefits: it enhances both visual appeal and security measures simultaneously. This fusion allows homeowners to express individual style while reinforcing protection around one of the most

used-and often underestimated-entry points into their homes. In adopting this approach, you ensure that your property is not only beautiful but also better safeguarded against unforeseen threats.

About Frankfort, Illinois

Frankfort, Illinois is a town located in Will County and Cook County. It lies about 28 miles to the south of Chicago. As of the census of 2010 the population was 20,296. The historic downtown area of Frankfort contains the Frankfort Grainery and the Breidert Green. There is another section of Old Plank Road Trail which is a 22-mile-long paved recreational trail.

About Garage door

The garage door is the huge heavy door that permits egress from a garage. It is able to be opened manually or by using an electric motor.

About Will County

Things To Do in Will County

Photo	
Image not found or type unknown Joliet Area Historical Museum 4.6 (676)	
Photo	

Joliet Iron Works Historic Site

4.5 (377)

Photo

Image not found or type unknown

Old Joliet Prison

4.6 (1749)

Photo

Image not found or type unknown

Route 66 Park

4.3 (439)

Photo

4.1 (28)

Driving Directions in Will County

Driving Directions From ABC Supply Co. Inc. to Overhead Door Company of Joliet

Driving Directions From Complex Woodwork to Overhead Door Company of Joliet

Driving Directions From Dollar Tree to Overhead Door Company of Joliet

Driving Directions From Route 66 Park to Overhead Door Company of Joliet

Driving Directions From Joliet Area Historical Museum to Overhead Door Company of Joliet

Driving Directions From Blues Brothers Copmobile to Overhead Door Company of Joliet


Driving Directions From Channahon State Park to Overhead Door Company of Joliet

https://www.google.com/maps/dir/Gaylord+Building+Historic+Site+Unknown+Addres 88.057895,14z/data=!3m1!4b1!4m14!4m13!1m5!1m1!1sunknown!2m2!1d-88.057895!2d41.590874!1m5!1m1!1sChIJLWV_oV9hDogRGyjUaaoTEjk!2m2!1d-88.106331!2d41.5069115!3e0

https://www.google.com/maps/dir/Joliet+Area+Historical+Museum+Unknown+Addres 88.0826722,14z/data=!3m1!4b1!4m14!4m13!1m5!1m1!1sunknown!2m2!1d-88.0826722!2d41.5282926!1m5!1m1!1sChIJLWV_oV9hDogRGyjUaaoTEjk!2m2!1d-


88.106331!2d41.5069115!3e2

Reviews for



Thomas Koscik (5)

Early for appointment - appreciated Very polite and knowledgeable. If we have any problems we hope he will be our problem solver again!



Kelley Jansa

(5)

We used Middleton Door to upgrade our garage door. We had three different companies come out to quote the job and across the board Middleton was better. They were professional, had plenty of different options and priced appropriately. The door we ordered came with a small dent and they handled getting a new panel ordered and reinstalled very quickly.

hage not found or type unknown **Anne Flaherty**

(5)

Prompt and efficient service always from this company! My garage door opener and keypad just stopped working and they were out within days to fix everything in a friendly and efficient manner. I trust them and I'm grateful for my new garage door opening system. Highly recommend!

Personalizing Your Garage Door with Decorative Hardware

Check our other pages :

- Working with Designers on a Custom Garage Door Project
- Regular Safety Checks to Keep Your Garage Door Secure
- Personalizing Your Garage Door with Decorative Hardware
- Protecting Your Home with Advanced Garage Door Locks

Frequently Asked Questions

How can decorative hardware affect the safety of my garage door?

Decorative hardware generally doesnt impact the mechanical safety of a garage door, but improper installation could interfere with its operation, so ensure proper placement to avoid affecting sensors or moving parts.

Are there specific materials for decorative hardware that enhance garage door safety?

While most decorative hardware is primarily aesthetic, choosing rust-resistant materials like stainless steel can prevent corrosion-related issues that might indirectly affect door operation over time.

Can adding decorative hardware compromise the emergency release function of my garage door?

If installed correctly and away from critical components, decorative hardware should not impede the emergency release. Always verify clear access to this feature after installation.

Is it necessary to involve a professional when adding decorative hardware for safety reasons?

While DIY is possible, consulting with a professional ensures that installations do not compromise any safety features and conforms to manufacturer guidelines.

How should I maintain decorative hardware without risking damage to the garage doors safety mechanisms?

Regularly clean and inspect your hardware using non-corrosive products, ensuring no debris affects moving parts or sensor functionality.

Overhead Door Company of Joliet

Phone : +18157256077

City : Joliet

State : IL

Zip : 60436

Address : Unknown Address

Google Business Profile

Company Website : https://overheaddoorjoliet.com/

LATEST BLOGPOSTS

Frankfort garage door companies

garage door opener repair Frankfort

garage repair services Frankfort

24/7 garage door repair Frankfort

Sitemap

Privacy Policy

About Us